

Half-Cell Mono-Crystalline 10BB Black modules with power up to 410 Wp are produced using the state-of-the-art (automated) robotic production lines. These modules are suitable to be used for most electrical power applications and have excellent durability to prevailing weather conditions

#### **CERTIFICATIONS**

IEC 62782:2016 Dynamic load IEC TS 62804 PID Resistance IEC 60068 Dust and Sand Resistance

IEC 62716 Ammonia Resistance IEC 61701 Salt Mist Resistance UL 61215 / UL 61730 IEC 61215 / IEC 61730 EN ISO 9001: 2015

Quality Management System EN ISO 14001: 2015

Environmental Management System

EN ISO 45001: 2018

Occupational health and safety management systems













# **APPLICATIONS**



On-Grid Residential Roof-Tops



On-Grid Commercial/ Industrial Roof-Tops



Off-Grid Systems (Including Lighting Systems)



Solar Power Plants

#### **FEATURES**



Light weight , Perfect for Residantial Roof-top



P Type/M10/PERC/10BB/Half-Cell



Lower microcrack problem loss comparing with 5-busbar module

# TIER-1 MANUFACTURER







Strong Mechanical Load Capacity

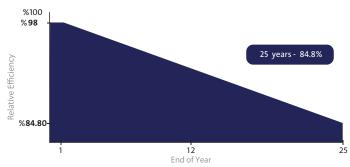


Better temperature coefficients come from half-cell design.



Excellent anti-PID performance to ensure module's stable power output

# LINEAR PERFORMANCE WARRANTY



Extendable Product Warranty Reaches to 25 Years

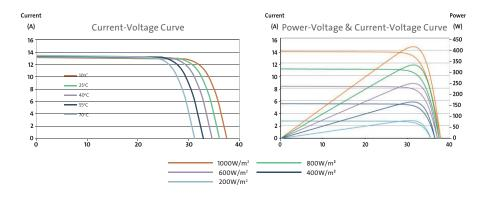


**25** Year Linear Power Warranty



Only -0.55% Annual Degradation

### **I-V CURVES**



#### **ELECTRICAL CHARACTERISTICS** 405 W **POWER AT STC** 400 W 410 W Short Circuit Current - Isc (A) 13.68 13.72 13.76 Maximum Power Current - Impp (A) 12.94 13.00 13.06 Open Circuit Voltage - Voc (V) 37.00 37.29 37.60 Maximum Power Voltage - Vmpp (V) 30.92 31.16 31.40 Module Efficiency - η' (%) 20.5% 20.8% 21.0%

Values at Standard Test Conditions STC (Air Mass AM 1.5, Irradiance 1000 W/m², Cell Temperature 25°C).

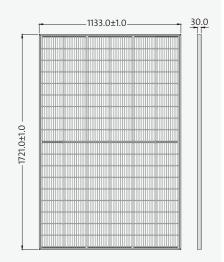
# MATERIAL CHARACTERISTICS

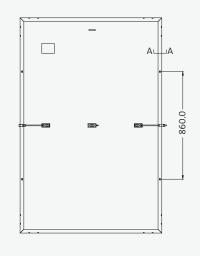
Characteristics	Value
Cells per Module	108 (54 x 2)
Cell Type	Grade A - Mono PERC Crystalline Silicon/10 BB 182x91mm
Front Surface	3.2mm Tempered AR Coated Glass
Encapsulant	PID Free EVA
Back Cover	Backsheet
Frame	Anodized Aluminum (Black)
Junction Box	IP68 , 3 Bypass Diodes
Cable Length	300mm Cables Length (Can be Customized)
Fire Classification	Туре І

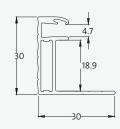
THERMAL CHARACTERISTICS			PHYSICAL CHARACTERISTICS		
Characteristics		Value		Characteristics	Value
Open Voltage Temperature Coefficient VOC (%/C°)	-0.26			Module Dimensions (mm)	1721±1 x 1133±1 x 30
Short Circut Current Temperature Coefficient ISC (%/C°)	+0.04			Module Weight (kg)	20.5 ± 1kg
Power Temperature Coefficient PMP (%/C°)	-0.30			Packaging	Value
NOCT (°C)	45±2			Modules per Pallet	37
OPERATING CONDITIONS			40 Feet High-Cube Container	962 Modules	
Maximum Sytem Voltage - Vmax (	V)	1500		Mechanical Load**	Value
Maximum Series Fuse (A)		25		Max Static load (Front)	5400 Pa
Operating Temperature Range (°C)		IEC: -40 to +85 UL: -40 to +90		Max Static load (Back)	5400 Pa
				Dynamic load	1000 Pa

- ◆ Power measuring tolerance: ± 3%, other measurements tolerances: ± 5%.
- Datasheet is subjected to change without prior notice, always obtain the most recent version of the
  datasheet
- \*\* Caution: For professional use only, the installation and handling of PV modules and cleaning modules require professional skills and should only be performed by qualified professionals, please read the Installation and Operation Manual before using the modules, also Cleaning Guidelines

## **MODULE DRAWINGS**







Cross Section A-A